www.cs-france.fr

csairfoil®

solar protection systems

■ solar protection systems

- noise-absorbing blade systems
- light-architecture at night



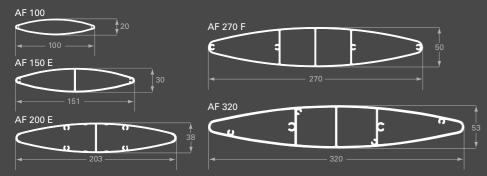


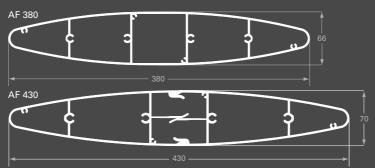
C|sairfoil®

c|sairfoil® system modules



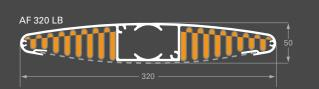
c|sairfoil solar protection and shading blades





c|sairfoil LUX® illuminated blades AF 200 LUX AF 320 LUX

c|sairfoil° noise-absorbing blades



c|sairfoil® Index






c|sairfoil* illuminated blades



c|Sairfoil* noise-absorbing blades



C|Sairfoil® cantilevered arrangements







C|sairfoil®

captivating façade design and efficient solar protection


Eye-catching architecture and efficient solar

The c|sairfoil° solar shading system is simply the most effective method of reducing heat gain and glare in a building's interior while adding a distinguishing touch to its architectural design.

The sleek lines of c|sairfoil® blades enhance a building's appearance of quality and individuality especially when combined with building materials such as glass, metal or stone. In the planning of exterior illumination c|sairfoil° blades also proove to be a very attractive and individual design element.

The unsurpassed range of system modules and solar protection, noise-absorbing and illuminated blades integrate seamlessly into even the most challenging and sophisticated façade projects, making c|sairfoil the architect's prime choice.







Project Landratsamt Heilbronn: Colour LEDs integrated into the embrasures of windows illuminate at night horizontally arranged noiseabsorbing CS Airfoil AF320 LB solar shading blades to make the illuminated building also at night a focal point of attention.

Administration buildings, office buildings, car show rooms, museums, shopping malls, cinema theatres, large glazed constructions, schools, banks, military installations, airports, universities, motorway service stations, railway stations, hospitals, sport stadiums, emergency stairways, ministries, elderly homes, high schools, exhibition and conference centres, swimming pools, bus terminals, covered sport halls, post offices, hotels, petrol stations, motels, car parks, etc.



Concert hall. Horizontally arranged c|sairfoil" blades have been combined with c|sairfoil LUX® illuminated blades to enhance furthermore the building's impressive illumination at night



■ Power supply. c|sairfoil LUX® illuminated blades are supplied with 12V low voltage. The transformers can be either stored within the cavities of the aluminium blade or be accommodated inside the building.

c|**sairfoil**°, the market leading solar protection and shading system expands its range of architectural solutions with a global first: the illuminated blade **c**|**sairfoil** LUX®.

No matter where this extraordinary lighting system is installed, it enhances any architecture with its exclusivity and appealing elegance and turns the illuminated building into an eye-catching attraction.

Smart combinations of illuminated blades with conventional **C|Sairfoil** solar protection blades and a refined choice of colours can achieve exciting facade designs and highly efficient solar protection with minimal installation efforts.

PMMA light profile is available in five standard colours (white, red, blue, green, yellow) or upon request in all Pantone® colours.

 Blade profiles: c|sairfoil LUX® illuminated blades are manufactured from extruded aluminium profiles in widths of 200 mm and 320 mm and can be shipped powder-coated in all available RAL-colours.

LED lighting -

The PMMA profile is illuminated from within by a low voltage LED chain. LEDs are available in five standard colours (white, red, blue, green, yellow).

Patent registration number:. 765334-0001



Chained LED units are fixed on a aluminium support rail.

LED Tridonic

Chained up LED units with three LEDs each are mounted on an aluminium support rail which is then inserted into PMMA nose profile of the blade. LEDs are available in five standard colours (white, red, blue, green and yellow). Power consumption: 9,6 W for 20 LED units (2,7 m) (30 units = 4 m)



LED unit with 3 LEDs, 12 V DC, 10x 100mm

Straightforward installation

All blades are shipped from factory completely equipped with all electrical components. On site they merely need to be fixed and connected.

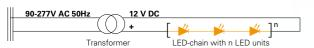
The transformers can be installed either inside the blade (EE) or in the building (NEE).



Transformer installed inside the aluminium blade



Transformer located inside the building.



Fixing brackets and plates

c|sairfoil illuminated blades are mounted with the same parallel off-set fixing brackets and direct end fixing plates as all other horizontal arrangements with conventional blades. This advantage allows for the design and construction of attractive and efficient combinations of illuminated blades and conventional sun control blades without any additional effort.



cısairfoil

C|Sairfoil noise-reducing sun control blade



Office building. The horizontally mounted c|sairfoil* noise-absorbing blades AF320 LB offer efficient solar protection and reduce external noise contamination getting into the inside of the building.

Thanks to its noise absorbing structure and filling the AF 320 LB blade dramatically reduces the noise penetration from busy city centres into the interior

building. The need for air conditioning is therefore greatly reduced, improving the interior climate and saving energy at the same time. Thanks to reducing heat and glare, valuable office space near windows can be used more efficiently, without the need for covering up window space with other conventional solutions

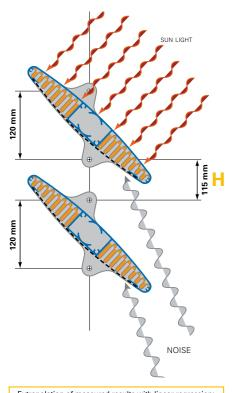
excellent protection against intrusion and vandalism,

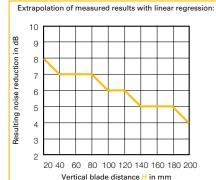
Effective sun control

and efficient sound insulation


The AF 320 LB blade offers an all-in-one protection against heat, sun, glare and noise contamination getting into the inside of a building. Without obstructing the outside view the AF 320 LB is capable of reducing noise by 5 to 8 dB.

The noise reducing effectiveness depends on the blade distance H (see table below).

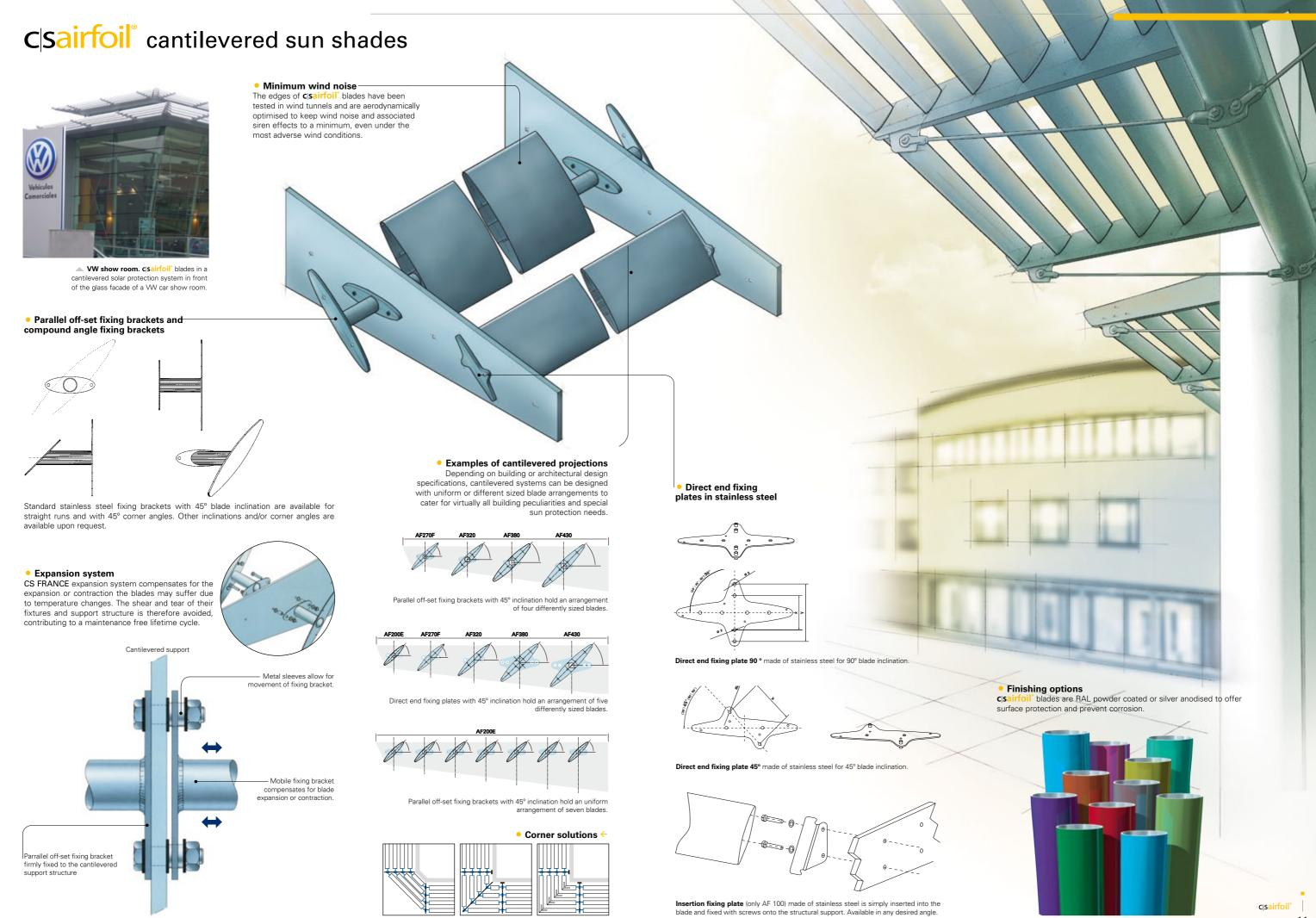












C|Sairfoil® horizontal solar protection systems



▲ Cinema. Horizontally mounted c|sairfoil® blades AF270-F cover the facade of the building.

Mounting of horizontal arrangements

Horizontal blade arrangements

with 90° and 45° inclination.

Birdsmouth brackets with the desired angle are screwed directly onto the facade of the building or onto a support structure. Blade are then simply fixed with rivets.

Designing with solar protection. Also in horizontal arrangements **C**|**Sairfoil** blades are the prime choice for its unsurpassed combination of functionality, appearance and quality.

The sleek and elegant horizontal lines of c|sairfoil blades integrate harmoniously into the architecture of any building and put a stamp of individuality on the visual appearance of its facade.

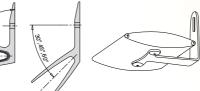
The horizontal arrangement also minimises efficiently the heating up of interiors through direct sunlight, reducing greatly the need for air conditioning while improving the interior climate.

Horizontal c|sairfoil blades are also an excellent protection against intrusion and vandalism, especially for low level storeys and reduce noise contamination of busy city centres penetrating into interiors.

Birdsmouth Brackets

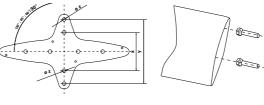
The brackets are screwed directly onto the facade of the building or onto the support structure and fixed with rivets onto the blades. Standard angles are available in 30° (only AF150 E), 45° and 90°.

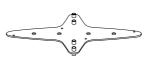




Closing plate in stainless steel or aluminium is screwed onto the end of the profile.

Direct end fixing plates in stainless steel









Direct end fixing plate 45° in stainless

Console fixing brackets in stainless steel for adjustable inclination angles of blades.

Parallel off-set fixing brackets and compound angle fixing brackets





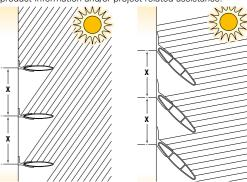


Corner joint solutions



Shadow projection of horizontal arrangements.

The distance X between blades varies depending on the type of blade, its inclination angle and the altitude. Please consult the maximum span admission table published on page 15 or contact our technical office to obtain additional



inclinations. Customised angles available upon request.

Console fixing brackets are available for 0°, 15°, 30° and 45° blade

Custom made fixing brackets



C|Sairfoil® vertical solar protection systems and decorative elements



Office building. Vertically mounted c|sairfoil* AF200 E blades cover the emergency staircase.

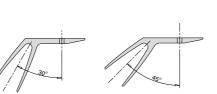
▲ Hotel bar. Vertically mounted c|sairfoil® AF 380 blades are used in this hotel bar as a decorative element for

separating the bar from the table section.

Decorating with functionality in mind. Whether you are thinking of a superb sun control system for buildings with east or west orientation, simply using the sleek design of the blades to enhance a building's appearance, elegantly covering facades or unsightly building elements or using them to provide a solid barrier against intrusion and vandalism, there are simply no limits to what you can do with c|sairfoil blades.

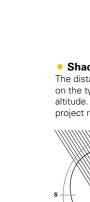
Birdsmouth Brackets

The brackets are screwed directly onto the facade of the building or onto the support structure and fixed with rivets onto the blades. Standard angles are available in 30° (only AF150 E), 45° and 90°.



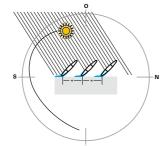
Closing plate

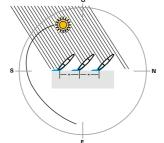
Closing plate in stainless steel or aluminium is screwed onto the end of the blade profile.

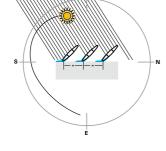


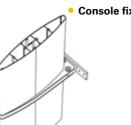
Shadow projection of vertical systems

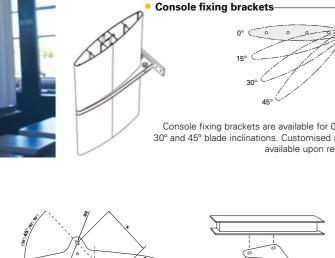
The distance X between blades varies depending on the type of blade, its inclination angle and the altitude. Please contact our technical office to obtain

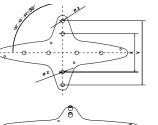








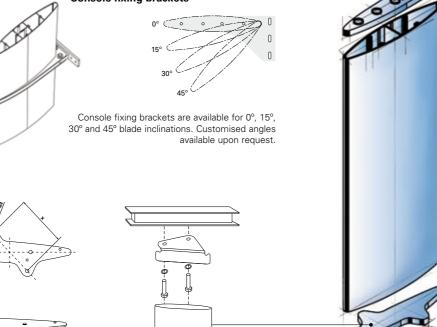




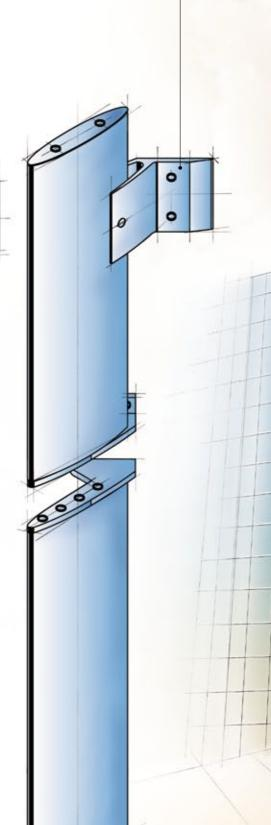
Direct end fixing plates in stainless steel


Direct end fixing plate 90° in stainless steel are screwed Insertion fixing plate (only AF 100) made of stainless steel port structure. Available in the most commonly used angles.

first onto the end of the blade and are then fixed on the supthe structural support. Available in any desired angle.









C|Sairfoil® Technical Information



▲ Office building. 3D view of a cantilevered arrangement angle fixing brackets as corner solution



 Screw channels. This side view of a c|sairfoil AF380 blade shows clearly the screw channels which are incorporated in the extrusion of the blade. This has the advantage that the blade can be cut onsite to any custom size and be fixed immediately onto the chosen fixing plate or bracket, thus saving time and effort during the installation process



▲ Birdsmouth brackets. Horizontally mounted c|sairfoil AF270 blades are shown from behind the facade of a building. Birdsmouth brackets had been fixed onto vertical support segments at specified distances and c|sairfoil blades were then simply slotted into the brackets and fixed with screws or rivets. Birdsmouth brackets allow for speedy onsite installations and have the additional advantage of being virtually invisible when seen from the front.

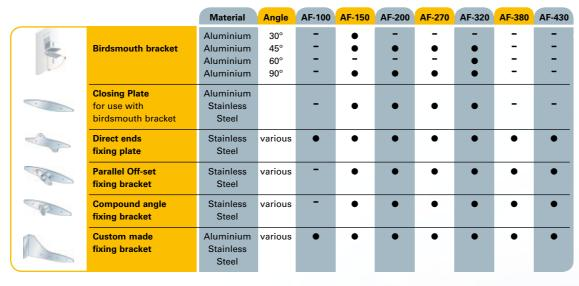
c|sairfoil° blades are extruded in grade 6063-T6 aluminium alloy in seven standard widths. Blades can be extruded in lengths of 4.0 and 6.0 metres.

However, subject to minimum quantities, we are able to extrude any blade profile to one or more specific lengths to suit project requirements, thus minimising unnecessary waste.

Mounting Options

There are various methods for fastening **c**|**sairfoil**° blades to the supporting structure, although usually blades would be 'end fixed' between the depth of the supporting frames. An alternative fixing method is the use of birdsmouth brackets which have the additional advantage of being virtually invisible after installation.

Bracket and Blade size compatibility



All **C|Sairfoil** blades incorporate screw channels within the extrusion, allowing self-tapping screws/or bolts to be passed through supporting end plates and into the end of the blades.

This method of fixing is strong enough to support the blade even at its maximum

Birdsmouth Brackets


Extruded aluminium brackets for AF-150E, AF-200E, AF-270F and AF-320 blade profiles are available in 45° and 90° angle options and can be cut to custom width to adapt to the metallic structure.

Blade Span Capacity

Blade span with inclination angles of 45° and 90°				
Blade	Snow load	0 - 8 m	Height 8 - 20 m	20 - 100 m
AF 100	l	2340	2145	2000
	II	2170	2020	1905
AF 150 E	I	3105	2850	2660
	II	2885	2650	2525
AF 200 E	I	3980	3660	3420
	II	3705	3455	3265
AF 270 F	I	4405	4055	3795
	II	4105	3830	3620
AF 320	I	4835	4465	4185
	II	4515	4225	3995
AF 380	I	5915	5475	5140
	II	5540	5150	4920
AF 430		6070	5620	5280
		5685	5330	5050

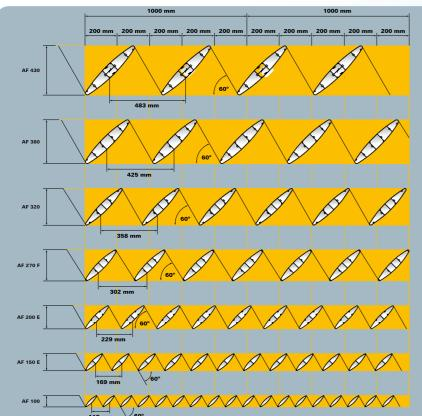


Custom blade supports. The custom blade supports shown have been specifically designed for cantilevered projections of Audi showrooms. c|sairfoil AF270 blades are fixed onto vertical custom-made supports, attached to horizontal support seaments. The lightweight but extremely robust structure of clsairfoil blades allow for the design of any imaginable support, fixture, suspension or attachment. This results in an extremely versatile, architectural design



▲ Parallel offset fixing bracket. A detailed view of an 270F blade onto a vertical support segment is illustrated in a wide variety of angles cater for an unlimited range of design possibilities and adapt to virtually any project











135, rue Isambard B.P. 66

F-27120 PACY/EURE

Tel.: +33 2 32 67 00 00 Fax: +33 2 32 67 14 12

e-mail: marketing-export@cs-france.fr

web: www.cs-france.fr www.c-sgroup.com

architectural solutions worldwide

couvraneuf®

Expansion joint covers systems

sacrovyn®



Wall, Corner and door protection

pedisystems[®]



Entrance flooring systems

wattohm[®]



Technical profiles and plastic tubes

wattolene®



Extruded polystyrene sheets

lumisystems[®]



Lighting appliances

c|sairfoil®



Sun controls

